KIPP: Nashville KIPP Antioch – Year in Review



The vision of KIPP Nashville is that one day every student in Nashville will have access to a high-quality, college-preparatory seat in a public school.







KACPE is racially and economically diverse

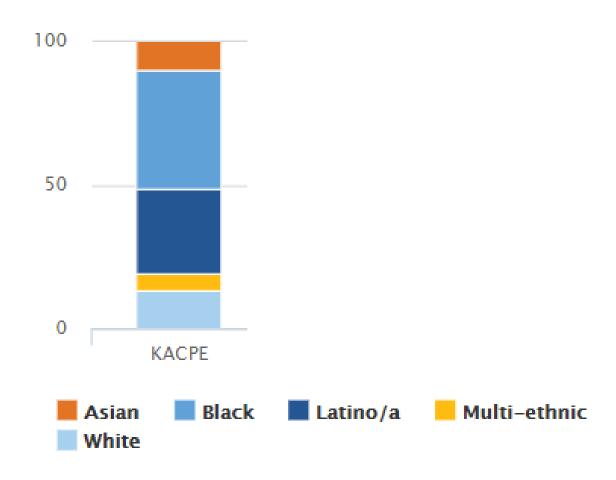
Enrollment by Race

	Asian	Black	Latino/a	Multi- ethnic	White
KIPP Antioch College Prep Elementary	14	58	42	8	19
	9.9%	41.1%	29.8%	5.7%	13.5%
KIPP Nashville Region	14	59	42	8	19
	9.9%	41.5%	29.6%	5.6%	13.4%

Subgroup Populations

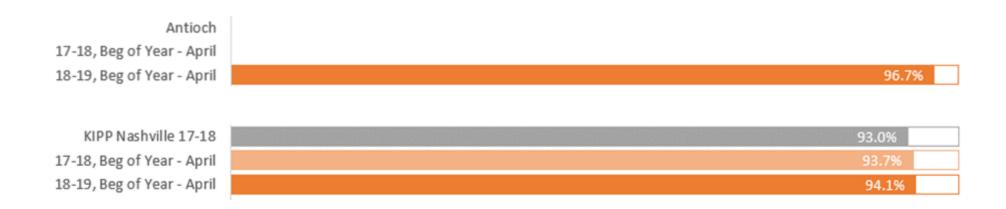
• ELL: 28/141 (20%)

• SPED: 22/141 (16%)

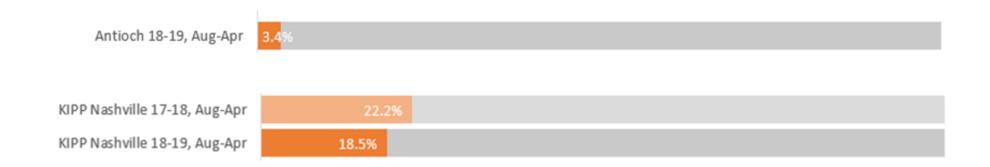




KACPE drove strong daily attendance

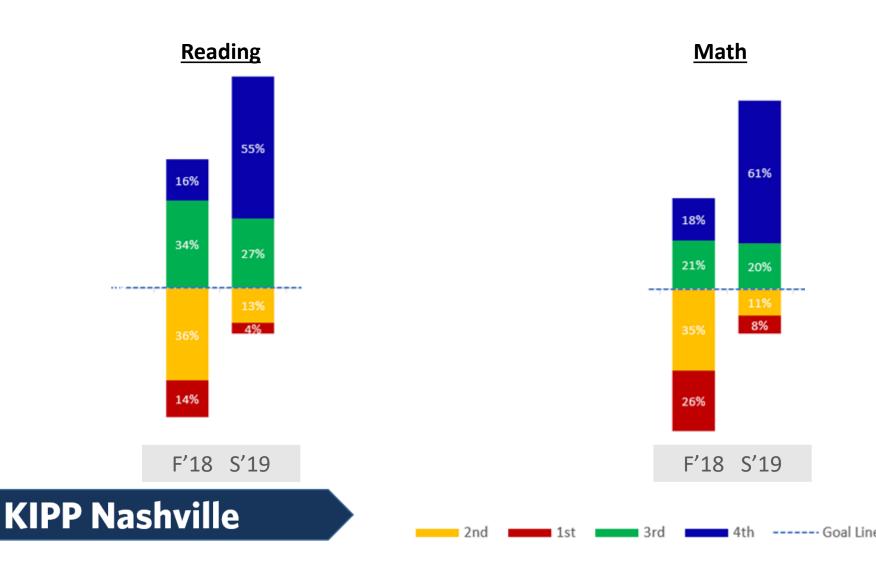


KACPE set a new bar for chronic absenteeism



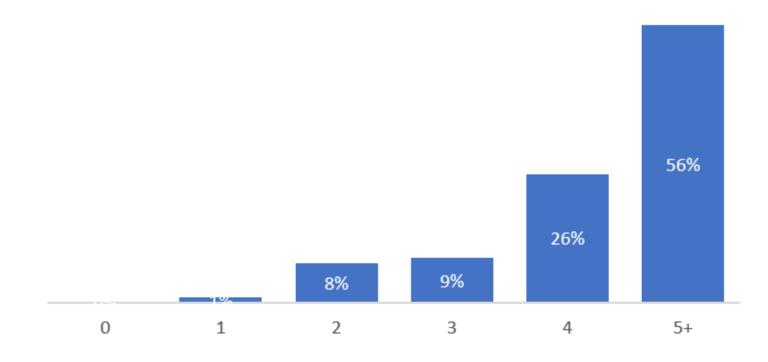


KACPE demonstrated strong MAP growth



KACPE is rapidly cultivating readers

KACPE Growth Distribution by STEPS





We will continue to set the bar high

Enrollment

- 295 students (Kinder: 150; First: 145)

Attendance

- ≥ 95%

Chronic Absenteeism

- ≤ 3%

Student Attrition

- ≤ 5% (in-year) and ≤ 16% from Oct 1, 2019 through Oct 1, 2020

MAP

- Kinder: by EOY, ≥ 20% reach top quartile; ≤ 20% remain in bottom quartile
- First: by EOY, ≥ 40% reach top quartile; ≥ 80% reach top two quartiles

KIPP Nashville

