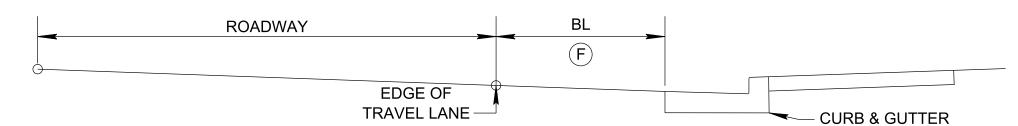
TYPICAL ROADWAY SECTION ELEMENTS TO ACCOMMODATE BIKE FACILITY

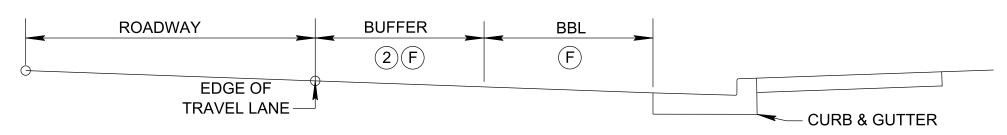
URBAN (CURB AND GUTTER)

RURAL (SHOULDER AND DITCH)

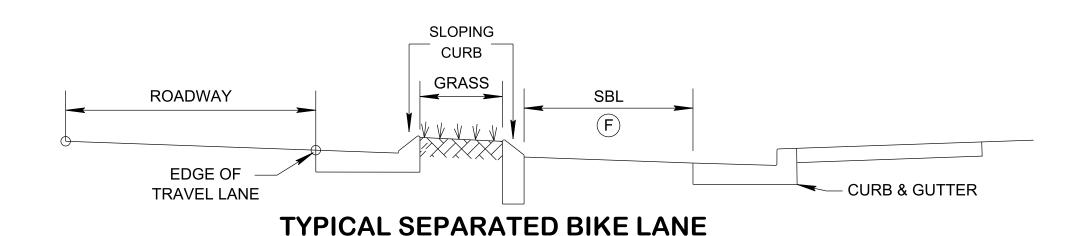


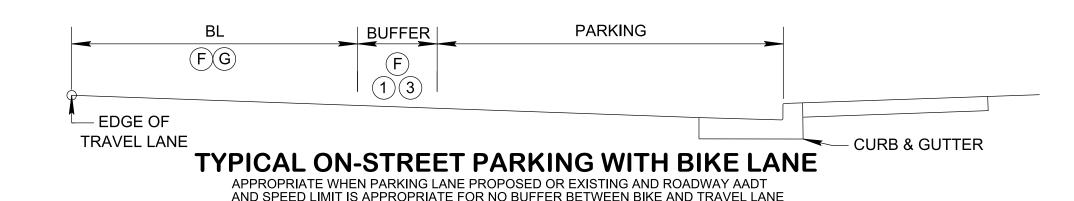


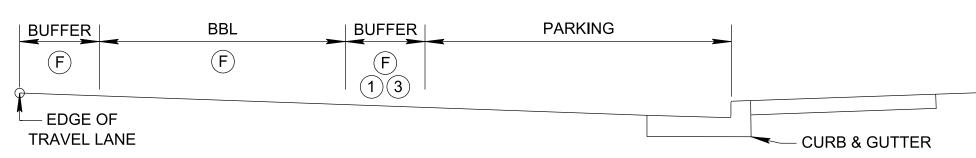
TYPICAL CONVENTIONAL BIKE LANE



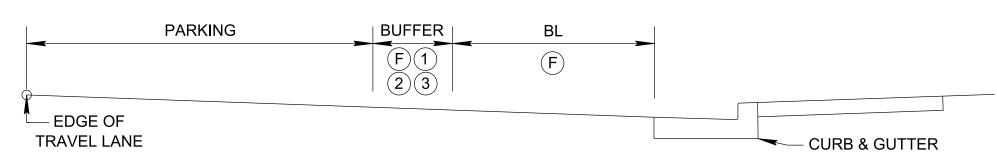
TYPICAL BUFFERED BIKE LANE



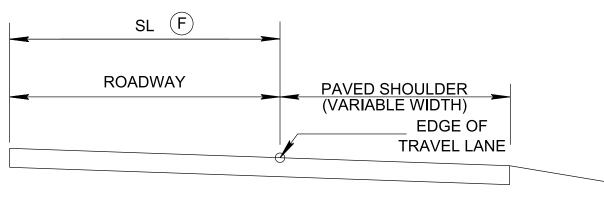




TYPICAL ON-STREET PARKING WITH BUFFERED BIKE LANE



TYPICAL ON-STREET PARKING WITH PROTECTED BIKE LANE



ROADWAY BUFFER F 2 (F) EDGE OF TRAVEL LANE

TYPICAL BIKE ACCOMMODATION/ BIKE ROUTE

TYPICAL BIKE LANE

BL (F)

ADT	< 2000	2,000 - 20,000	> 20,000
≤ 35 MPH	SL	BL (4FT)	BL (4FT)
40 MPH	BL (5 FT)	BL (5 FT) or BBL (4 FT)	BBL (4 FT) or SBL (5 FT)
45 -55 MPH	BBL (4 FT) or SBL (4 FT)	BBL (4 FT) or SBL (4 FT)	BBL (4 FT) or SBL (4 FT)
> 55 MPH	SBL	SBL	SBL
	ADT ≤ 35 MPH 40 MPH	IINIMUM BICYCLE FACI RBAN (CURB AND GUTT ADT < 2000 ≤ 35 MPH SL 40 MPH BL (5 FT) BBL (4 FT)	≤ 35 MPH SL BL (4FT) 40 MPH BL (5 FT) BL (5 FT) or BBL (4 FT) BBL (4 FT) BBL (4 FT) BBL (4 FT)

A	ADT	< 2000	2,000 - 20,000	> 20,000
POSTED SPEED LIMITS	≤ 35 MPH	SL	BL (4FT)	BL (4FT)
	40 MPH	BL (5 FT)	BL (5 FT) or BBL (4 FT)	BBL (4 FT) or SBL (5 FT)
	45 -55 MPH	BBL (4 FT) or SBL (4 FT)	BBL (4 FT) or SBL (4 FT)	BBL (4 FT) or SBL (4 FT)
	> 55 MPH	SBL	SBL	SBL

TABLE 3

SEPERATED BIKE LANE REQUIRED

MINIMUM BIKE LANE BUFFER

< 2000

2 FT

3 FT

ADT

40 MPH

45 -55 MPH

> 55 MPH

POSTED

LIMITS

SBL SBL						
JFFERED BIKE LANE						
ONVENTIONAL BIKE LA	NE					
		7				
3 (C)						
FER REQUIR	REMENTS					
2,000 - 20,000	> 20,000					
2 FT	3 FT					

3 FT

TABLE 2 (C) MINIMUM BICYCLE FACILITY GUIDANCE FOR **RURAL (SHOULDER AND DITCH) CROSS SECTIONS**

	<u>-</u>			
ADT		< 2000	2,000 - 20,000	> 20,000
POSTED SPEED LIMITS	≤ 35 MPH	SL	BL (4FT)	BL (4FT)
	40 MPH	BL (4 FT)	BL (5 FT) OR BBL (4 FT)	BL (5 FT) OR BBL (4 FT)
	> 45 MPH	BL (5 FT)	BBL (5 FT)	BBL (5 FT)

= SHARED LANE = CONVENTIONAL BIKE LANE WITHOUT BUFFER

BBL = BUFFERED BIKE LANE

BUFFER NOTES

- BUFFERS ARE REQUIRED WHEN ADJACENT TO ON-STREET PARKING.
- BIKE LANES SHOULD BE LOCATED AS FAR FROM THE TRAVEL LANE AS CONDITIONS ALLOW. BUFFERS LESS THAN 3 FEET SHOULD BE EVALUATED AND SUPPLEMENTED BY DEVICES SUCH AS GROUND MOUNTED DELINEATORS OR SIMILAR DEVICES.
- WHEN A PARKING LANE IS PRESENT, A BUFFER SPACE IS REQUIRED. FOR SPEEDS LESS THAN 35 MPH. THE MINIMUM BUFFER IS 2 FEET.

GENERAL NOTES

- (A) THE INTENT OF THIS DRAWING IS TO PROVIDE MINIMUM BIKE ACCOMMODATION DESIGN GUIDANCE FOR VARIOUS TYPICAL CONDITIONS. TDOT DESIGN GUIDELINES SECTION 3-500.00 SHOULD BE REFERENCED FOR ADDITIONAL INFORMATION AND GUIDANCE. THESE DESIGN STANDARDS ARE TO PROVIDE SAFE AND RELIABLE BICYCLE FACILITIES BASED ON ROADWAY CONDITIONS. THE ABSENCE OF THESE FACILITIES DOES NOT ELIMINATE THE RIGHT OF BICYCLISTS TO USE THE ROADWAY.
- (B) SEE STD. DWG. MM-PM-2 THROUGH MM-PM-5 FOR PAVEMENT MARKING AND SIGNING.
- © BIKE LANE AND BUFFER WIDTHS SHOWN ARE MINIMUM REQUIREMENTS, EXCEEDING MINIMUMS IS ALWAYS PREFERRED. PROPOSED DESIGNS THAT DO NOT MEET THE MINIMUMS IN THIS STANDARD REQUIRE DESIGN WAIVER REQUEST FORM BE APPROVED.
- (D) POSTED SPEED IS ASSUMED MINIMALLY 5 MPH LESS THAN DESIGN SPEED FOR ROADWAY.
- (E) REFERENCE: AASHTO GUIDE FOR THE DEVELOPMENT OF BICYCLE FACILITIES, 2019. & NCHRP REPORT 766 - RECOMMENDED BICYCLE LANE WIDTHS FOR VARIOUS ROADWAY CHARACTERISTICS, 2014
- (F) SEE TABLES 1 & 2 FOR BIKE LANE WIDTHS, AND TABLE 3 FOR BUFFER WIDTH REQUIREMENTS.
- (G) IN SCENARIO WHERE PARKING LANE EXISTS BUT AADT & SPEED DOES NOT REQUIRE A TRAFFIC BUFFER, BIKE LANE MINIMUM WIDTH SHALL BE DETERMINED AS IF NO PARKING BUFFER IS PRESENT.

REV. 01-07-19: REVISED DIMENSIONS AND DRAWINGS TO ALIGN WITH DESIGN GUIDELINES SECTION 9-500. ADDED TYPICAL FOR SEPARATED BIKE LANE BUFFER NOTES, TABLE 1 AND 2. REPLACED GENERAL NOTES (2), (3) AND 4). ADDED GENERAL NOTE (5). REDREW SHEET.

REV. 06-28-19: REVISED TYPICAL FOR SEPARATED BIKE LANE. FIXED SPELLING IN TABLE 1. ADJUSTED FOOTNOTES IN TABLE 2. REVISED BUFFER NOTES NO. (3 AND GENERAL NOTES (A) AND (B).

REVISED NOTE E. REVISED NOTE F.

STANDARD DRAWING **DEPARTMENT OF TRANSPORTATION** BIKE

ACCOMMODATION **DESIGN GUIDANCE**

STATE OF TENNESSEE

08-24-2017

MM-TS-1