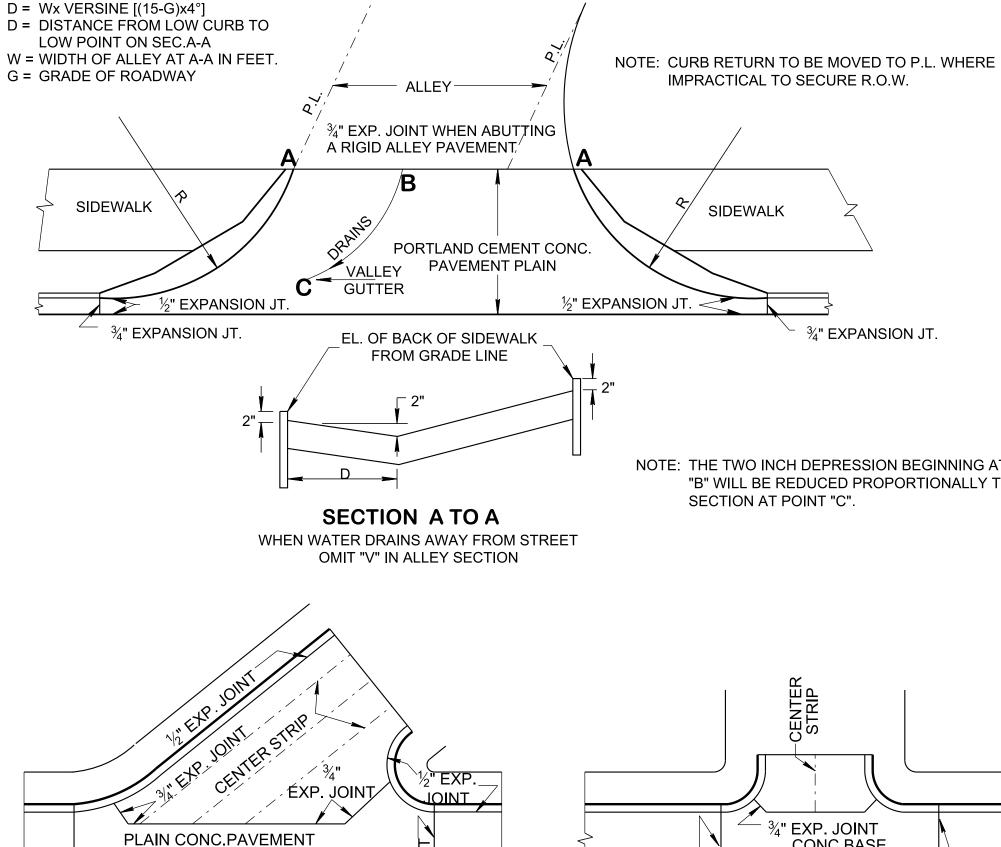
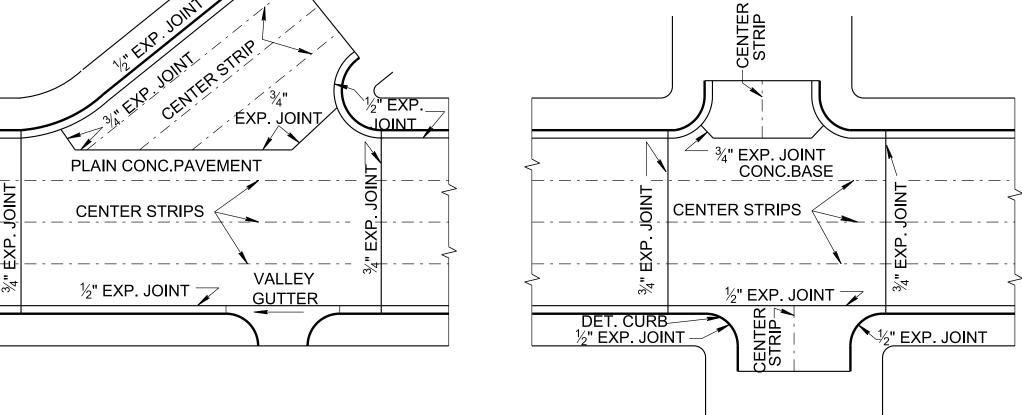


NOT TO SCALE

LLP





CENTER STRIPS, EXPANSION JOINTS AND MONOLITHIC SECTIONS

CENTER STRIPS WILL BE CARRIED THROUGH INTERSECTIONS AS INDICATED ON SECOND SHEET

EXPANSION JOINTS TO BE PLACED AS INDICATED, UNLESS OTHERWISE SPECIFIED IN THE PLANS.

WHEN CONCRETE BASE OR PAVEMENT CONNECTS WITH A RIGID BASE OR PAVEMENT A 3/4" EXPANSION JOINT WILL BE GRAVEL, CHERT, STONE OR UNPAVED STREET A CONCRETE HEADER WILL BE REQUIRED. WHEN CONNECTING WITH A NON-RIGID SURFACED BASE IN GOOD CONDITION HEADER OR EXPANSION JOINT NOT REQUIRED.

| | 3/4" EXP. JOINT CUT EDGE CONC. PAV'T. 10" MIN. OR BASE 10" MIN. EXISTING RIGID PAVEMENT METHOD OF PLACING EXPANSION JOINT WHEN CONNECTING WITH IRREGULAR SECTION OF EXISTING RIGID TYPE PAVEMENT. |
|---|---|
| | GENERAL NOTES |
| DETAIL OF CONCRETE HEADER FOR CONCRETE BASE OR CONCRETE BASE & EDGING. COST TO BE INCLUDED IN UNIT PRICE BID FOR BASE AND EDGING. 34" R | A THE RIDING SURFACE OF THE MAIN ARTERY OF INTERSECTING STREETS WILL BE GIVEN PRIMAR CONSIDERATION WITH DUE REGARD FOR DRAINA AND THE GENERAL SHAPE OF THE INTERSECTIO B IN STAKING OUT THE CURB AND GUTTER LINES, A CAREFUL INSPECTION OF THE CONTOURS MUST BE MADE AT ALL STREET TURNOUTS, DUE THE FACT THAT THE GUTTER IS USUALLY WARPE TO FIT THE ROADWAY. THIS IS ESPECIALLY TRUE A VALLEY GUTTER SECTION WHERE THE GUTTEF BECOMES PART OF THE VALLEY TO PROVIDE TH DRAINAGE. |
| DETAIL OF CONCRETE HEADER FOR CONCRETE PAVEMENT. COST TO BE INCLUDED IN UNIT PRICE BID FOR PAVEMENT. | C THESE EXAMPLES ARE NOT TO BE SUBSTITUTED FOR THE DETAILED PLANS. EACH INTERSECTION A SPECIAL CASE AND EXAMPLES INDICATED ARE ONLY GUIDES FOR SHAPING CONTOURS. |

NOTE: THE TWO INCH DEPRESSION BEGINNING AT POINT "B" WILL BE REDUCED PROPORTIONALLY TO A FLAT

ARY INAGE ION.

JE TO RPED UE IN ER HRU

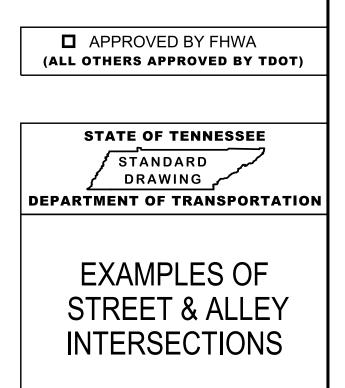
ED ON IS INLE GUIDES FOR SHAFING CONTOURS.

- REV. 9-1-69: RETRACED DRAWING.
- REV. 7-1-72: CHANGED DEPARTMENT NAME.
- REV. 1-1-76: CHANGED DWG. NO.FROM P-I-5a(68) TO RP-I-5.

REV. 5-27-96: REDREW DRAWING. MADE MINOR REVISIONS AS NEEDED.

REV. 12-18-96: MODIFIED SIZE OF **EXPANSION JOINTS TO CONCRETE** PAVEMENT DETAILS TO CONCUR WITH CURRENT SPECIFICATIONS.

REV. 05-01-20: REDREW SHEET.



RP-I-5